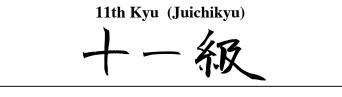
Be	It Colors Authorized By The U.S. Judo Fe	deration
20	JUNIORS	SENIORS
RANK	(16 & Under)	(17 & Over)
Juichikyu	White	
Jukyu	White/Yellow	
Kyukyu	Yellow	
Hachikyu	Yellow/Orange	
Nanakyu	Orange	
Rokkyu	Orange/Green	White
Gokyu	Green	Green
Yonkyu	Green/Blue	Blue
Sankyu	Blue	Brown
Nikyu	Blue/Purple	Brown
Ikkyu	Purple	Brown
Shodan	Black	Black
Nidan	Black	Black
Sandan		Black
Yodan		Black
Godan		Black
Rokudan		Red/White
Shichidan		Red/White
Hachidan		Red/White
Kudan		Red
Judan		Red
	RANK CONVERSION	
	JUNIORS	SENIOR
<u>RANK</u>	(16 & Under)	(17 & Over)
Juichikyu	White	
Jukyu	White/Yellow	
Kyukyu	Yellow	
Hachikyu	Yellow/Orange	
Nanakyu	Orange	
Rokkyu	Orange/Green	Rokkyu
Gokyu	Green	Gokyu
X 7 1		X7 1

JUNIOR RANK REQUIREMENTS **RANKING SYSTEM**

	JUNIOKS			<u>(17 & Over</u>)	
RANK					
Juichikyu		White			
Jukyu		White/Yellow			
Kyukyu		Yellow			
Hachikyu		Yellow/Orange			
Nanakyu		Orange			
Rokkyu		Orange/Green		Rokkyu	
Gokyu		Green		Gokyu	
Yonkyu		Green/Blue		Yonkyu	
Sankyu		Blue		Sankyu	
Nikyu		Blue/Purple		Nikyu	
Ikkyu		Purple		Ikkyu	

Section VII • Page 1 of 25



Junior White

- II. MINIMUMS
 - A. Age: 5
 - B. Number of classes: 7

III. BASICS

- A. Demonstrate posture Shizentai (natural posture)
- B. Demonstrate adequate body control (Taisabaki)
 Changing direction and position while maintaining a balanced and controlled posture
 - 1. Ritsurei standing bow
 - 2. Zarei kneeling bow
 - 3. Suriashi moving by sliding on the balls of your feet
 - 4. Ayumiashi normal walking steps
 - 5. Tsugiashi shuffling feet
- C. Referee commands define the following
 - 1. Mate
 - 2. Hajime

IV. UKEMI (Falling Techniques)

Must be able to proficiently demonstrate the following techniques

- A. Ushiro Ukemi falling backwards
- B. Yoko Ukemi falling sidewards
- C. Mae Ukemi falling straight forward
- D. Mae Mawari Ukemi / Zenpo Kaiten Ukemi falling and rolling / tumbling forward

V. TACHIWAZA (Standing Techniques)

Must be able to proficiently demonstrate the following techniques

- A. Osoto-gari major outer reap
- B. O-goshi major hip throw
- C. Ippon Seoinage one arm shoulder throw

VI. NEWAZA (Ground Techniques)

Must be able to proficiently demonstrate the following techniques

- A. Kesa-gatame scarf hold
- B. Yoko-shiho-gatame side four corner hold
- C. Escape from Kesa-gatame

Section VII • Page 2 of 25

VII. HISTORY & PHILOSOPHY

- A. Know how to spell Judo
- B. Define the word Judo
- C. Where was Judo founded

VIII. PERSONAL

- A. Good moral character
- B. Participate in class activities

10th Kyu (Jukyu)

I. BELT

Junior White/Yellow

- II. MINIMUMS
 - A. Age: 6
 - B. Number of classes since Juichikyu: 14
- II. BASICS
 - A. Be able to tie your own Obi on your judogi
 - B. Demonstrate postures
 - 1. Shizentai (natural posture)
 - 2. Jigotai (defensive posture)
 - B. Demonstrate Shizentai (natural posture) and Jigotai (defensive posture)
 - C. Demonstrate proper Reiho (respectful movements)
 - 1. Ritsurei standing bow
 - 2. Zarei kneeling bow
 - D. Demonstrate adequate body control (Taisabaki)

Changing direction and position while maintaining a balanced and controlled posture

- 1. Mae Sabaki front movement control
- 2. Ushiro Sabaki back movement control
- 3. Mae Mawari Sabaki forward turn movement control
- E. Demonstrate Uchikomi

Entry and proper fitting of your body into the position used prior to executing a throwing technique

- 1. Kuzushi breaking opponent's balance
- 2. Tsukuri putting your body in proper position to execute technique
- F. Demonstrate the Happo no Kuzushi (eight directions of Kuzushi) Putting your opponent into an unbalanced position
- G. Referee commands Define the following
 - 1. Osaekomi
 - 2. Toketa
 - 3. Soremade

IV. UKEMI (Falling Techniques)

- A. Ushiro Ukemi falling backwards
- B. Yoko Ukemi falling sidewards
- C. Mae Ukemi falling straight forward

- D. Mae Mawari Ukemi / Zenpo Kaiten Ukemi falling and rolling / tumbling forward
- V. TACHIWAZA (Standing Techniques)

Junior Rank Requirements

Must be able to proficiently demonstrate the following techniques

- A. O-goshi major hip throw
- B. Ippon Seoinage one arm shoulder throw
- C. Koshi-guruma hip wheel
- D. O-soto-gari major outer reap
- VI. NEWAZA (Ground Techniques) Must be able to proficiently demonstrate the following
 - A. Kesa-gatame scarf hold
 - B. Kuzure Kesa-gatame modified scarf hold
 - C. Yoko-shiho-gatame side four corner hold
 - D. Escape from Kesa-gatame

VII. HISTORY & PHILOSOPHY

- A. Name the founder of judo?
- B. What year was it founded?
- C. In what country was judo founded?
- D. What was the name of the first judo school?

VIII. PERSONAL

- A. Good moral character
- B. Participate in class activities





Junior Yellow

- II. MINIMUMS
 - A. Age: 6
 - B. Number of classes since Jukyu: 20
- III. BASICS
 - A. Be able to tie your own Obi
 - B. Demonstrate postures
 - 1. Shizentai (natural posture)
 - 2. Jigotai (defensive posture)
 - C. Demonstrate proper Reiho (respectful movements)
 - 1. Ritsurei Standing bow
 - 2. Zarei Kneeling bow
 - D. Demonstrate correct body control (taisabaki) changing direction and position while maintaining a balanced and controlled posture :
 - 1. Mae Sabaki front movement control
 - 2. Ushiro Sabaki back movement control
 - 3. Mae Mawari Sabaki forward turn movement control
 - E. Be able to demonstrate the following:
 - 1. Proper moving Suriashi, Ayumiashi, Tsugiashi
 - 2. Demonstrate Uchikomi

Entry and proper fitting of your body into the position used prior to executing a throwing technique

- a. Kuzushi breaking opponent's balance
- b. Tsukuri putting your body in proper position to execute technique
- 3. Demonstrate the Happo no Kuzushi (eight directions of Kuzushi) Putting your opponent into an unbalanced position
- F. Rules & Refereeing Define the following
 - A. Sonomama
 - B. Yoshi

IV. UKEMI (Falling Techniques)

- A. Ushiro Ukemi falling backwards
- B. Yoko Ukemi falling sidewards
- C. Mae Ukemi falling straight forward

- D. Mae Mawari Ukemi / Zenpo Kaiten Ukemi falling and rolling / tumbling forward
- V. TACHIWAZA (Standing Techniques)

- A. O-goshi major hip throw
- B. Ippon Seoinage single arm should
- C. Koshi-guruma hip wheel
- D. O-soto-gari major outer reap
- E. De-ashi-barai advancing foot sweep
- VI. NEWAZA (Ground Techniques) Must be able to proficiently demonstrate the following techniques
 - A. Kesa-gatame scarf hold
 - B. Kuzure Kesa-gatame modified scarf hold
 - C. Yoko-shiho-gatame side four corner hold
 - D. Escape from Kesa-gatame
 - E. Escape from Kuzure Kesa-gatame
- VII. HISTORY & PHILOSOPHY (TBD)
- VIII. PERSONAL
 - A. Good moral character
 - B. Participate in class activities

8th Kyu (Hachikyu)



I. BELT

Junior Yellow/Orange

- II. MINIMUMS
 - A. Age: 7
 - B. Number of classes since Kyukyu: 20
- II. BASICS
 - A. Able to properly fold their judogi
 - B. Demonstrate correct body control (Taisabaki) changing direction and position while maintaining a balanced and controlled posture :
 - 1. Mae Sabaki front movement control
 - 2. Ushiro Sabaki back movement control
 - 3. Mae Mawari Sabaki forward turn movement control
 - C. Ground movements
 - 1. Ebi (shrimp)
 - D. Be able to demonstrate the following: .
 - 1. Proper moving Suriashi, Ayumiashi, Tsugiashi
 - 2. Demonstrate Uchikomi

Entry and proper fitting of your body into the position used prior to executing a throwing technique

- a. Kuzushi breaking opponent's balance
- b. Tsukuri putting your body in proper position to execute technique
- 3. Demonstrate the Happo no Kuzushi (eight directions of Kuzushi) Putting your opponent into an unbalanced position
- 4. Demonstrate postures both Migi (right) and Hidari (left)
 - a. Shizentai (natural posture)
 - b. Jigotai (defensive posture)
- E. Rules & Refereeing Demonstrate the following and explain what it means
 - 1. Ippon
 - 2. Wazaari
 - 3. Yuko
 - 4. Koka

IV. UKEMI (Falling Techniques)

Must be able to proficiently demonstrate the following techniques

- A. Ushiro Ukemi falling backwards
- B. Yoko Ukemi falling sidewards
- C. Mae Ukemi falling straight forward
- D. Mae Mawari Ukemi / Zenpo Kaiten Ukemi falling and rolling / tumbling forward
- V. TACHIWAZA (Standing Techniques)

Must be able to proficiently demonstrate the following techniques

- A. De-ashi-barai advancing foot sweep
- B. Hiza-guruma knee wheel
- C. Tsuri-komi-goshi lifting pulling hip
- D. Tai-otoshi body drop
- E. Ouchi-gari major inner reap
- VI. NEWAZA (Ground Techniques) Must be able to proficiently demonstrate the following techniques
 - A. Kata Gatame Shoulder lock
 - B. Kami Shiho Gatame Upper four corner hold
 - C. Escape from Yoko Shiho Gatame

VII. SHIMEWAZA (Strangulation Techniques)

For judoka whose 13th birthday occurs during the calendar year or older

- A. Okuri-eri-jime sliding lapel/collar choke
- VIII. HISTORY & PHILOSOPHY TBD
- IX. PERSONAL
 - A. Good moral character
 - B. Participate in class activities

7th Kyu (Nanakyu)



I. BELT

Junior Orange

- II. MINIMUMS
 - A. Age: 7
 - B. Number of classes since Hachikyu: 20
- III. BASICS
 - A. Able to properly fold their judogi
 - B. Demonstrate postures
 - 1. Shizentai (natural posture)
 - 2. Jigotai (defensive posture)
 - C. Demonstrate adequate body control (Taisabaki) Changing direction and position while maintaining a balanced and controlled posture
 - 1. Maesabaki front movement control
 - 2. Ushirosabaki back movement control
 - 3. Maemawarisabaki forward turn movement control
 - D. Ground movements
 - 1. Ebi (shrimp)
 - E. Be able to demonstrate the following:
 - 1. Proper moving Taisabaki 180 degrees
 - 2. Demonstrate Uchikomi

Entry and proper fitting of your body into the position used prior to executing a throwing technique

- a. Kuzushi breaking opponent's balance
- b. Tsukuri putting your body in proper position to execute technique
- 3. Demonstrate the Happo no Kuzushi (eight directions of Kuzushi) Putting your opponent into an unbalanced position
 - a. Demonstrate uchikomi (kuzushi and tsukuri) entry and proper fitting of body into the position used prior to executing a throwing technique.

your

b. Demonstrate the eight directions of kuzushi (happo no kuzushi)- forcing opponent into an unbalanced position.

your

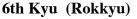
- F. Rules & Refereeing Demonstrate the following and explain what it means
 - 1. Shido
 - 2. Hansoku Make
 - 3. Sonomama
 - 4. Joshi

IV. UKEMI (Falling Techniques)

Must be able to proficiently demonstrate the following techniques

- A. Ushiro Ukemi falling backwards
- B. Yoko Ukemi falling sidewards
- C. Mae Ukemi falling straight forward
- D. Mae Mawari Ukemi / Zenpo Kaiten Ukemi falling and rolling / tumbling forward
- V. TACHIWAZA (Standing Techniques)

- A. O-soto-gari Major outer reap
- B. O-goshi Major hip
- C. Tsurikomi-goshi Lifting pulling Hip
- D. Tai-otoshi Body drop
- E. Ouchi-gari Major inner reap
- F. Morote Seoi-nage Two arm shoulder throw
- G. One combination technique
- VI. NEWAZA (Ground Techniques) Must be able to proficiently demonstrate the following techniques
 - A. Kata-gatame Shoulder lock
 - B. Kami-shiho-gatame Upper four corner hold
 - C. One escape form Yoko-shiho-gatame
 - 4. One escape from Kami-shiho-gatame
- VII. SHIMEWAZA (Strangulation Techniques)
 - For judoka whose 13th birthday occurs during the calendar year or older
 - A. Okuri-eri-jime Sliding lapel/collar choke
 - B. Hadaka-jime Naked hand choke
- VIII. HISTORY & PHILOSOPHY TBD
- IX. PERSONAL
 - A. Good moral character
 - B. Participate in class activities





Junior Orange/Green

- II. MINIMUMS
 - A. Age: 8
 - B. Number of classes since Nanakyu: 32
- III. BASICS
 - A. Consistently has a clean judogi and helps keep the dojo maintained
 - B. Demonstrate postures
 - 1. Shizentai (natural posture, both right & left)
 - 2. Jigotai (defensive posture, both right & left)
 - C. Demonstrate adequate body control (Taisabaki) Changing direction and position while maintaining a balanced and controlled posture
 - 1. Mae Sabaki front movement control
 - 2. Ushiro Sabaki back movement control
 - 3. Mae Mawari Sabaki forward turn movement control
 - D. Be able to demonstrate the following:
 - 1. Proper moving Taisabaki 180 degrees
 - 2. Demonstrate Uchikomi

Entry and proper fitting of your body into the position used prior to executing a throwing technique

- a. Kuzushi breaking opponent's balance
- b. Tsukuri putting your body in proper position to execute technique
- 3. Demonstrate the Happo no Kuzushi (eight directions of Kuzushi) Putting your opponent into an unbalanced position
 - a. Demonstrate uchikomi (kuzushi and tsukuri) entry and proper fitting of body into the position used prior to executing a throwing technique.
- your
- b. Demonstrate the eight directions of kuzushi (happo no kuzushi)- forcing opponent into an unbalanced position.
- your
 - E. Rules & Refereeing- Demonstrate the following and explain what it means
 - 1. Provide 1 example of how someone gets Hansoku Make
 - 2. State 2 Shido penalties
 - 3. Demonstrate proper entry into the Shiaijo

IV. UKEMI (Falling Techniques)

Must be able to proficiently demonstrate the following techniques

- A. Ushiro Ukemi falling backwards
- B. Yoko Ukemi falling sidewards
- C. Mae Ukemi falling straight forward
- D. Mae Mawari Ukemi / Zenpo Kaiten Ukemi falling and rolling / tumbling forward
- V. TACHIWAZA (Standing Techniques)

Must be able to proficiently demonstrate the following techniques. .

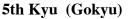
- A. Harai-goshi Sweeping hip
- B. Sode-tsurikomi-goshi Sleeve pulling lifting hip
- C. Sasae-tsurikomi-ashi Supporting foot lift pull throw
- D. One Nagewaza technique to both left and right
- VI. NEWAZA (Ground Techniques)

Must be able to proficiently demonstrate the following techniques..

- A. Kuzure Kami-shiho-gatame
- B. Tate-shiho-gatame Vertical four corner hold
- C. One escape from Tate-shiho-gatame
- D. One escape from Kata-gatame
- E. Two turnovers from Uke back
- F. One entry from Uke legs
- V. SHIMEWAZA (Strangulation Techniques)

For judoka whose 13th birthday occurs during the calendar year or older

- A. Kataha Jime Single wing choke
- B. Okuri Juji Jime Sliding collar choke
- C. One escape from Okuri Eri Jime
- VI. HISTORY & PHILOSOPHY TBD
- VII. PERSONAL
 - A. Good moral character
 - B. Participate in class activities





Junior Green

- II. MINIMUMS
 - A. Age: 9
 - B. Number of classes since Rokkyu: 40
- III. BASICS
 - A. Demonstrate care of judogi
 - B. Demonstrate postures
 - 1. Shizentai (natural posture, both right & left)
 - 2. Jigotai (defensive posture, both right & left)
 - C. Demonstrate adequate body control (Taisabaki) Changing direction and position while maintaining a balanced and controlled posture
 - 1. Mae Sabaki front movement control
 - 2. Ushiro Sabaki back movement control
 - 3. Mae Mawari Sabaki forward turn movement control
 - D. Be able to demonstrate the following:
 - 1. Proper moving Taisabaki 180 degrees
 - 2. Demonstrate Uchikomi

Entry and proper fitting of your body into the position used prior to executing a throwing technique

- a. Kuzushi breaking opponent's balance
- b. Tsukuri putting your body in proper position to execute technique
- 3. Demonstrate the Happo no Kuzushi (eight directions of Kuzushi) Putting your opponent into an unbalanced position
 - a. Demonstrate uchikomi (kuzushi and tsukuri) entry and proper fitting of body into the position used prior to executing a throwing technique.
- your
- b. Demonstrate the eight directions of kuzushi (happo no kuzushi)- forcing opponent into an unbalanced position.

your

- E. Rules & Refereeing Demonstrate the following and explain what it means
 - 1. Define Hikiwake
 - 2. Practice refereeing within the dojo

IV. UKEMI (Falling Techniques)

Must be able to proficiently demonstrate the following techniques

- A. Ushiro Ukemi falling backwards
- B. Yoko Ukemi falling sidewards
- C. Mae Ukemi falling straight forward
- D. Mae Mawari Ukemi / Zenpo Kaiten Ukemi falling and rolling / tumbling forward
- V. TACHIWAZA (Standing Techniques)

Must be able to proficiently demonstrate the following techniques

- A. Harai Goshi Sweeping hip
- B. Sode Tsurikomi Goshi Sleeve lifting pulling hip
- C. Morote Seoi Nage Two arm shoulder throw
- D. Sasae Tsurikomi Ashi Supporting foot lift pull throw
- E. 2 Nagewaza techniques to both left and right side
- VI. NEWAZA (Ground Techniques)

Must be able to proficiently demonstrate the following techniques

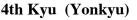
- A. Kuzure Kami Shiho Gatame Modified upper four quarter hold
- B. Tate Shio Gatame Vertical four quarter hold
- C. An escape from Kuzure Kami Shiho Gatame
- D. Sankaku turnover
- E. One turnover starting from uke's side (uke face down)
- F. 1st entry from Uke's legs
- G. 2nd entry from Uke's legs
- H. Tokuiwaza _____
- VII. SHIMEWAZA (Strangulation Techniques)

For judoka whose 13th birthday occurs during the calendar year or older

- A. Kata Juji Jime Single wing choke
- B. One escape from Kataha Jime
- C. One escape from Kata Juji Jime

VIII. HISTORY & PHILOSOPHY TBD

- IX. PERSONAL
 - A. Good moral character
 - B. Participate in class activities





Junior Green/Blue

- II. MINIMUMS
 - A. Age: 10
 - B. Number of classes since Juichikyu: 40

III. BASICS

- A. Demonstrate care of judogi
- B. Demonstrate postures
 - 1. Shizentai (natural posture, both right & left)
 - 2. Jigotai (defensive posture, both right & left)
- C. Demonstrate adequate body control (Taisabaki) Changing direction and position while maintaining a balanced and controlled posture
 - 1. Mae Sabaki front movement control
 - 2. Ushiro Sabaki back movement control
 - 3. Mae Mawari Sabaki forward turn movement control
- D. Be able to demonstrate the following:
 - 1. Proper moving Taisabaki 180 degrees
 - 2. Demonstrate Uchikomi

Entry and proper fitting of your body into the position used prior to executing a throwing technique

- a. Kuzushi breaking opponent's balance
- b. Tsukuri putting your body in proper position to execute technique
- 3. Demonstrate the Happo no Kuzushi (eight directions of Kuzushi) Putting your opponent into an unbalanced position
 - a. Demonstrate uchikomi (kuzushi and tsukuri) entry and proper fitting of body into the position used prior to executing a throwing technique.

your

b. Demonstrate the eight directions of kuzushi (happo no kuzushi)- forcing opponent into an unbalanced position.

your

- E. Rules & Refereeing Demonstrate the following and explain what it means
 - 1. Define Hikiwake
 - 2. Practice refereeing within the dojo

IV. TACHIWAZA (Standing Techniques)

Must be able to proficiently demonstrate the following techniques

- A. Ko Uchi Gari Minor inner reap
- B. Uki Goshi Floating hip
- C. Hane Goshi Springing hip
- D. Hidari Okuri Ashi Harai left side foot sweep
- E. Migi Okuri Ashi Harai right side foot sweep
- F. Migi De Ashi Harai right side advancing foot sweep
- G. Hidari De Ashi Harai left side advancing foot sweep
- H. Two Renrakuwaza
- I. Two Kaeshiwaza

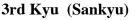
V. NEWAZA (Ground Techniques)

Must be able to proficiently demonstrate the following techniques

- A. Osaekomi exercise all holds
- B. One turnover from bottom
- C. Tokuiwaza Nage Waza
- D. Tokuiwaza Osae Waza
- E. Tokuiwaza turn over
- F. Tokuiwaza –Entry from leg
- VI. SHIMEWAZA (Strangulation Techniques) for judoka age of 13 and older.
 - A. Nami Juji Jime Normal cross choke
 - B. Gyaku Juji Jime Reverse cross choke
 - C. One escape from Nami Juji Jime
 - D. One escape from Gyaku Jime Jime
- VII. HISTORY & PHILOSOPHY TBD

VIII. PERSONAL

- A. Good moral character
- B. Participate in class activities





Junior Blue

- II. MINIMUMS
 - A. Age: 11
 - B. Number of classes since Yonkyu: 52
- III. BASICS
 - A. Must have knowledge and demonstrate the skills of the previous rank
 - B. Must participate in a tournament or assist in the judo process (tournament, dojo, committees, & etc.)
 - C. Demonstrate care of judogi
 - D. Demonstrate postures
 - 1. Shizentai (natural posture, both right & left)
 - 2. Jigotai (defensive posture, both right & left)

E. Demonstrate adequate body control (Taisabaki) Changing direction and position while maintaining a balanced and controlled posture

- 1. Mae Sabaki front movement control
- 2. Ushiro Sabaki back movement control
- 3. Mae Mawari Sabaki forward turn movement control
- F. Be able to demonstrate the following:
 - 1. Proper moving Taisabaki 180 degrees
 - 2. Demonstrate Uchikomi

Entry and proper fitting of your body into the position used prior to executing a throwing technique

- a. Kuzushi breaking opponent's balance
- b. Tsukuri putting your body in proper position to execute technique
- 3. Demonstrate the Happo no Kuzushi (eight directions of Kuzushi) Putting your opponent into an unbalanced position
 - a. Demonstrate uchikomi (kuzushi and tsukuri) entry and proper fitting of body into the position used prior to executing a throwing technique.
 - b. Demonstrate the eight directions of kuzushi (happo no kuzushi)- forcing opponent into an unbalanced position.

your

your

- G. Rules & Refereeing Demonstrate the following and explain what it means
 - 1. Define Hikiwake
 - 2. Practice refereeing within the dojo

IV. TACHIWAZA (Standing Techniques)

Must be able to proficiently demonstrate the following techniques

- A. Uchi Mata Inner thigh
- B. Harai Tsuri Komi Ashi Lifting pulling foot sweep
- C. Tomoe Nage Stomach throw
- D. Tsubame Gaeshi Swallow counter
- E. Hane Goshi Springing hip
- V. NEWAZA (Ground Techniques)

- A. All Osae Waza examiner picks 3 osae waza demonstrator show how to hold and how to escape
- B. 1st way getting leg out of uke's coil on tori's leg
- C. 2nd way getting leg out of uke's coil on tori's leg
- VI. SHIMEWAZA (Strangulation Techniques)
 For judoka whose 13th birthday occurs during the calendar year or older
 A. Morote Jime Two hand choke
- VII. HISTORY & PHILOSOPHY TBD
- VIII. PERSONAL
 - A. Good moral character
 - B. Participate in class activities
 - C. Contribute to some aspect of our program, the state program, or a community program

2nd Kyu (Nikyu)



I. BELT

Junior Blue/Purple

- II. MINIMUMS
 - A. Age: 12
 - B. Number of classes since Sankyu: 52
- III. BASICS
 - A. Must have knowledge and demonstrate the skills of the previous rank
 - B. Must participate in a tournament or assist in the judo process (tournament, dojo, committees, & etc.)
- IV. TACHIWAZA (Standing Techniques)

Must be able to proficiently demonstrate the following techniques

- A. Uchi Mata Inner thigh
- B. Ko Soto Gari Minor outer reap
- C. Tsubame Gaeshi Swallow counter
- D. Harai Tsurikomi Ashi Lifting pulling sweeping
- E. Ushiro Goshi Back hip throw
- F. Kata Guruma Shoulder throw
- G. Soto Maki Komi Outer wraparound throw
- H. Osoto Gaeshi Major outer reap throw counter
- I. Ouchi Gaeshi Major inner reaping throw counter
- J. Must perform techniques from Nage No Kata
 - 1. 1st set Tewaza (hand techniques)
 - 2. 2nd set Koshiwaza (hip techniques)
- V. NEWAZA (Ground Techniques)

- A. Osaewaza
 - 1. Examiner selects 3 osaewaza
 - 2. Must demonstrate proper application and multiple escapes

VI. SHIMEWAZA (Strangulation Techniques)

For judoka whose 13th birthday occurs during the calendar year or older

- A. Sode Guruma Jime Sleeve wheel choke
- B. In the event the judoka has not learned SHIMEWAZA, the following needs to be performed
 - 1. Nami Juji Jime
 - 2. Kata Juji Jime
 - 3. Hadaka Jime
 - 4. Okuri Eri Jime
 - 5. Gyaku Juji Jime Reverse cross choke
- C. Morote Jime Two hand choke
- D. One escape from Nami Juji Jime
- E. One escape from Gyaku Jime Jime
- F. One escape from Kataha Jime
- G. One escape from Kata Juji Jime

VII. HISTORY & PHILOSOPHY TBD

- VIII. PERSONAL
 - A. Good moral character
 - B. Participate in class activities
 - C. Contribute to some aspect of our program, the state program, or a community program

1st Kyu (Ikkyu)



I. BELT

Junior Purple

- II. MINIMUMS
 - A. Age: 13
 - B. Number of classes since Nikyu: 52
- III. BASICS
 - A. Must have knowledge and demonstrate the skills of the previous rank
 - B. Must participate in a tournament or assist in the judo process (tournament, dojo, committees, & etc.)
- IV. TACHIWAZA (Standing Techniques)

Must be able to proficiently demonstrate the following techniques

- A. Uki Otoshi Floating drop
- B. Uki Waza Floating throw
- C. Ashi Guruma Leg wheel
- D. Hikikomi Gaeshi Pulling down sacrifice
- E. Sumi Gaeshi Corner sacrifice
- F. Uchimata Sukashi Inner thigh reaping throw slip
- G. Utsuri Goshi Hip shift
- H. Oguruma Large wheel
- V. NEWAZA (Ground Techniques)

- A. Must know all Osaewaza techniques
 - 1. Proper application
 - 2. Multiple escapes
- VI. SHIMEWAZA (Strangulation Techniques)
 - A. One escape from Nami Juji Jime
 - B. One escape from Gyaku Jime Jime
 - C. One escape from Kataha Jime
 - D. One escape from Kata Juji Jime

VII. KANSETSUWAZA (Arm Lock Techniques)

Primarily for judoka above the age of 16. You may start teaching it 6 months before their birthday

- A. Ude Garami Entangled arm lock
- B. Juji Gatame Cross arm lock
- C. Ude Gatame Arm lock
- D. Hiza Gatame Knee lock
- E. Hara Gatame Stomach lock
- F. Waki Gatame Arm pit lock

VIII. HISTORY & PHILOSOPHY TBD

IX. PERSONAL

- A. Good moral character
- B. Participate in class activities
- C. Contribute to some aspect of our program, the state program, or a community program

PROMOTION TO THE RANK OF	MINIMUM AGE	MINIMUM CLASSES ATTENDED	BELT COLOR
JUICHIKYU	5	7	WHITE
JUKYU	6	14	WHITE/YELLOW
KUKYU	6	20	YELLOW
HACHIKYU	7	20	YELLOW/ORANGE
NANAKYU	7	20	ORANGE
ROKYU	8	32	ORANGE/GREEN
GOKYU	9	40	GREEN
YONKYU	10	40	GREEN/BLUE
SANKYU	11	52	BLUE
NIKYU	12	52	BLUE/PURPLE
IKKYU	13	52	PURPLE

USJF AGE & CLASS ATTENDANCE REQUIRMENTS

No discounts should be given for junior rank.

Batsugun Shodan Promotion At USJF Junior, Youth, Team, & Kata National Championships

There is a new Batsugun promotion for shodan rank tied directly to performance in our USJF Junior, Youth, Team, and Kata National Championships. This new standard differs from current Batsugun promotion to shodan in that this criteria only applies to competition results obtained at our premier national Jr. & youth shiai event.

USJF National Competition Shodan Batsugun Rank CRITERIA:

To be eligible for USJF National Competition Shodan Batsugun Rank, the candidate must satisfy the following criteria:

- A. Enter the USJF Junior, Youth, and Kata National Championships shiai competition ("our Nationals") as a registered member of any national judo organization; and
- B. Hold any current brown belt rank (proof of rank will be required for this purpose); and
- C. Be at least age 14 years as of the competition date; and
- D. In any one individual competitive division, achieve one of the following records:
 - i. defeat no less than three opponents each holding current brown belt rank or higher with at least one win by ippon;
 - OR
 - ii. defeat no less than five opponents of any rank by ippon; or
- E. In any two or more individual divisions at the same event, defeat five or more opponents by ippon, at least three of whom hold brown belt rank or higher.

Notice of the USJF National Competition Shodan Batsugun Rank shall, in addition to being placed in the USJF Handbook section for rank requirements (on the USJF web site), be added to the tournament package for everyone of our Nationals.

This USJF National Competition Shodan Batsugun Rank award shall be the act of the USJF Board of Examiners & shall be presented by the USJF President during our Nationals medal ceremony or at such other time & manner during the competition as the President shall determine appropriate. Every effort shall be made to publicize each & every such rank award in the USJF Magazine, on the USJF web site & in a USJF news release for the recipient's hometown newspaper.

In case the Batsugun candidate shall not then be a current USJF member, such membership shall be required as a condition to receiving the USJF rank certificate & rank card, however, the standard USJF shodan promotion fee shall be waived for this one rank award.